PLANNING | BUILDING | CODE COMPLIANCE

OCTOBER 2024

PLANNING SUMMARY

APPLICATIONS:

• TEMPORARY USE PERMIT: 4

• LOT LINE ADJUSTMENTS: 1

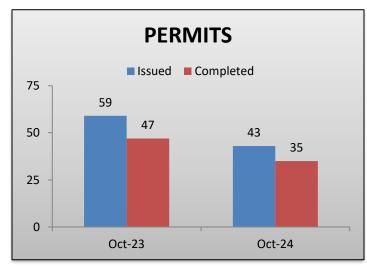
• VARIANCE: 1

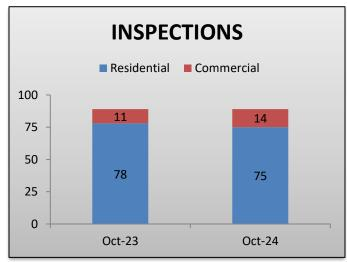
BUILDING SUMMARY


PLAN REVIEW: 19

• CONSTRUCTION VALUATION: \$2,005,928.19

• CERTIFICATE OF LATERAL COMPLIANCE: 5





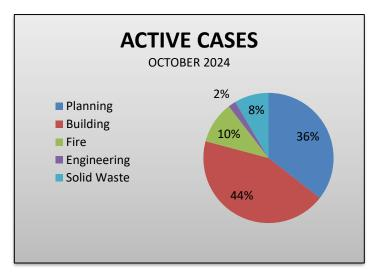


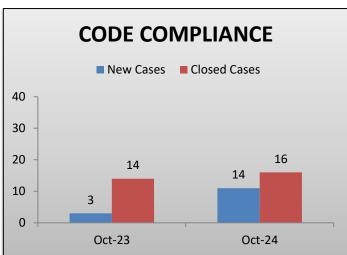
PLACERVILLE DEVELOPMENT SERVICES DEPARTMENT

PLANNING | BUILDING | CODE COMPLIANCE

CODE SUMMARY

Active Cases: 212

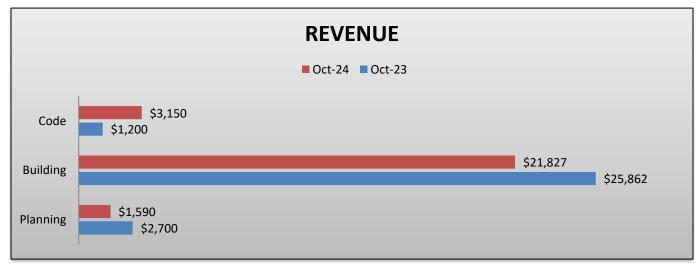




FY 24/25 Cases	Jul	Aug	Sep	Oct	Nov	Dec	Jan	Feb	Mar	Apr	May	Jun	Total
Building	4	4	6	2									
Planning / Zoning	5	6	7	8									
Solid Waste	1	1	2	1									
Fire	8	3	5	0									
General Nuisance	0	1	0	3									
TOTAL	18	15	21	14									

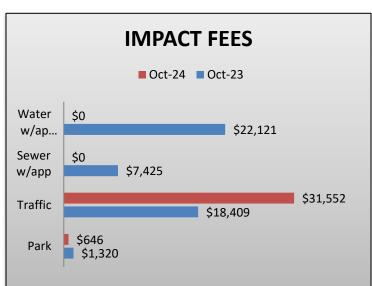
DEPARTMENT REVENUE

TOTAL FEES COLLECTED: \$ 26,567



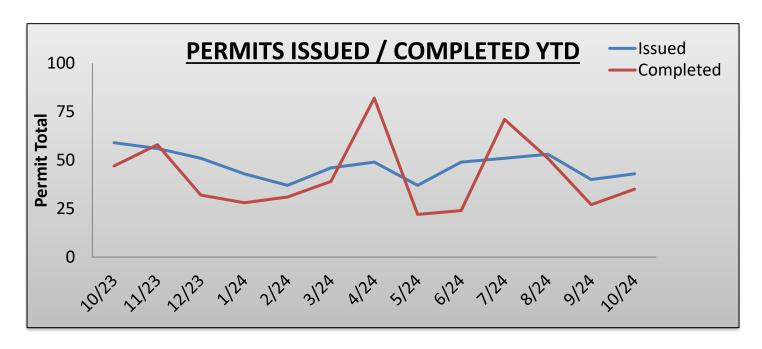
PLANNING | BUILDING | CODE COMPLIANCE





BUILDING SUMMARY

- MONTHLY TRENDS
 - o PERMITS ISSUED: 47
 - PERMITS COMPLETED (FINALED): 42
 - o TOTAL CONSTRUCTION VALUATION (AVERAGE): \$2,873,870
 - PERMIT CONSTRUCTION VALUATION (AVERAGE): \$46,649



PLACERVILLE DEVELOPMENT SERVICES DEPARTMENT

PLANNING | BUILDING | CODE COMPLIANCE

